

OECD Better Life Index

Dan Morrison, Head of Media Agenda Setting 2011 - Lucerne

The idea

"...the gross national product does not allow for the **health** of our children, the quality of their **education**, or the joy of their **play**. It does not include... the intelligence of our **public debate** or the integrity of our public officials...it measures everything, in short, except that which makes life worthwhile." Robert F. Kennedy



Supported by headlines

Comment

FINANCIAL TIMES

FT.com

-6 JAN, 2011

Japan finds there is more to life than growth



Hot Topics:

Worldwide, Personal Wellbeing Related to Civic Engagement January 28, 2011 Religious adults also more likely to be civically engaged

by Cynthia English and Julie Ray

THE WALL STREET JOURNAL

IS WSJ.com

Channel 4 News

PAGE 60

Programme at 1900 weekdays, weekend timings see listings

We should measure wellbeing - David Cameron

1 0 JAN. 2011

Nations seek success beyond GDP

Supported by OECD initiatives



~ 2 JUIL. 2007

OECD 'to go beyond GDP' to measure well-being

The OECD said Monday that it would help develop and publish a survey of social progress aimed at improving policy making and the well-being of people around the world.

"The OECD is to work with other international organisations and partners to develop a new

approach to measuring how societies are changing," a statement said.

The Organisation for Economic Cooperation and Development statement followed the

group's second global forum on statistics, knowledge and policy, held •Global Project on Measuring Istanbul.

The Paris-based organisation said it would work with the European Cothe Progress of Societies Organisation of the Islamic Conference, the United Nations, the UN Development Programme and the World Bank on new surveys.

The organisations declared at the weekend that national statistics ser public and private bodies needed to go "beyond conventional economiand 2009ch as gross domestic product (GDP)."

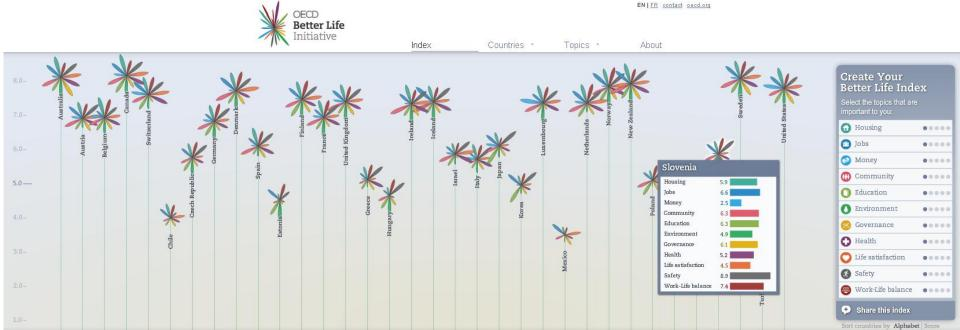
Together they would seek a way of "measuring and fostering the progress of societies in all dimensions, with the ultimate goal of improving policy making, democ

•World Forums in 2004, 2007

•Contribution to Stiglitz-Sen-Fitoussi Commission



OECD Better Life Index



Create Your Better Life Index

There is more to life than the cold numbers of GDP and economic statistics – use our interactive tool to create an index based on the topics that are important to you.

B Download Executive Summary

• Learn more about the index

Countries



Topic



There is more to life than the cold numbers of GDP and economic statistics – the Better Life index is the first index to cover all aspects of life, from eduction to politics to work-life balance.

no reports

Subscribe to this feed via RSS

Stay in touch with the better Life Initiative and follow us on Twitter.



Well-being captured in 11 topics







Connecting user priorities with country policies



Key Findings

A cohesive society is one where citizens have a hir degree of confidence in their governmental institut and public administration, 71% of people in Austr say they trust their political institutions, higher f the OECD average of 56%. High voter turnout is another measure of public trust in government a citizens' participation in the political process. In most recent elections for which data is available turnout in Australia was 95% of those registe figure is the highest in the OECD.

While voter turnout is indeed compulsory (an enforced) in Australia, it is nevertheless a us measure of citizen engagement. In the conte Better Life Index, voter turn-out measures his engagement contributes to the well-being of and the society. From this perspective, the political system performs well in the sensreflects the will of a very large number of it (irrespective of what drives high participal

Mexico

O Learn even more about Mexico at oeod.org

How's Life?

Mexico has made tremendous progress over the last decade in terms of improving the quality of life of its citizens, especially in the areas of education, health and jobs. Notwithstanding, Mexico ranks low in a large number of topics relative to most other countries in the Better

Money, while it cannot buy happiness, is an important means to achieving higher living standards. In Mexico, the average household earned 12 182 USD in 2008, less than the OECD average

In terms of employment, nearly 60% of people aged 15 to 64 in Mexico have a paid job. People in Mexico work 1857 hours a year. more than in other OECD countries. 57% of mothers are employed after their children begin school, suggesting that women encounter difficulties when balancing family and career.

Having a good education is an important requisite to finding a job. In Mexico, 34% of adults aged 25 to 64 have earned the equivalent of a high-school diploma, much lower than the OECD average. As to the quality of its educational system, the average student scored 425 out of 600 in reading ability according to the latest PISA studentassessment programme, also lower than the OECD average.

In terms of health, life expectancy at birth in Mexico is 75 years, or four years below the OECD average. The level of atmospheric PM10 tiny air pollutant particles small enough to enter and cause damage to the lungs – is 33 micrograms per cubic meter, and is much higher than levels found in most OECD countries.

Concerning the public sphere, there is a strong sense of community and moderate levels of civic participation in Mexico, 87% of people believe that they know someone they could rely on in a time of need, near the OECD average of 91%. Voter turnout, a measure of public trust in government and of citizens' participation in the political

Did You Know?

Population Visitors per year 106.7 mil. Renewable energy 22.6 mil. 9.52 %

OECD in Action



Improving Schools in Mexico

The OECD is working with national and international experts to improve the quality of education in Mexican schools.

☐ View this video on youtube

Find Out More

May 2, 2011 Doing Better for Families:

Download this report

April 12, 2011

Topics

Housing

3.6

0.7

7.1

Jobs

Education

Environment

Governance

Life Satisfaction

Work-Life Balance

Health

3.7

6.7

Safety

Community

Income

Society at a Glance: Mexico Key Findings

Pa Download this report

September 23, 2010 Obesity and the Economics of Prevention: Mexico



How We Reached Media

OECD needs 'rethink' of

priorities at 50 - May-25

retirement age - Mar-17

child poverty - Apr-2

OECD calls for rapid rise in

OECD warning over income

inequality trend - May-04 UK 'risks reversing gains' on



Global Economy

Interactive

Management

Life & Arts

In depth

Wealth

Business Education

Special Reports

Jobs & classified

Personal Finance

Front page

Markets

Lex Comment

Video Podcast

World Companies

Global Economy

OECD looks to measure the 'better life'

by Units Gles in Paris Published: May 24 2011 09:05 | Last updated: May 24 2011 09:05 Published: May 24 2011 09:05 | Last updated: May 24 2011 09:05

It is time to move beyond gross domestic product when measuring the success of It is time to move beyond gross domestic product when measuring the success societies, the Organisation for Economic Co-operation and Development, has concluded in a change of mission for the international organisation.

Known for most of its 50 years as an establishment of orthodox economics, promoting structural reforms to boost GDP growth, it launched a "better life" promoting structural returns to boost ODE growth, it launched a petter me initiative" on Tuesday to measure the quality of life in the Organisation's 34

member countries.

obscure.

The OECD's new Better Life Index, an amalgam of 11 indicators, including income and jobs, but also life satisfaction and safety, aims to capture the diversity of life and priorities in advanced

Unlike existing composite indicators – such as economies. the UN human development index - users of the new OECD index can give each of the 11

mulcators a uniferent weight according to their of countries.


OWN preferences and see how such changes alter the league table of countries. indicators a different weight according to their Angel Gurría, the OECD's secretary-general, said the new index, "has the potential

Anyer Guma, the OECD's Secretary-yearerar, Saluthe new muex, has the poto to find out what people want and need and what government is giving them."

On GDP per person, Luxembourg scores the highest by quite some margin among Off ODE per person, Luxernoung scores me mynes, by your some maight of the other indicators, the

Some results are well known, such as the success of the South Korean country just scrapes into the top 10.

education system, while other indicators of society's progress – at 2.5 rooms per person, Canada has the best housing of advanced economies – are much more



The pursuit of happiness

May 24th 2011, 14:44 by The Economist online

A correlation between well-being and wealth

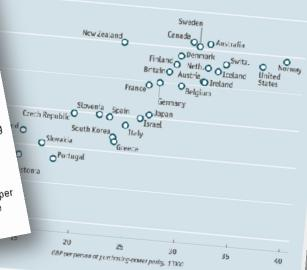


*Or latest available year

FOR more than 70 years, economists have been fixated with measuring economic ouput. heir chosen measure, gross domestic product, has limitations—it takes no account of tural-resource depletion and excludes unpaid services such as volunteering. On May th the OECD launched its alternative measure of well-being which includes 20 different cators across 11 sectors in its 34 member countries, from life satisfaction to air tion. It has produced an interactive tool which allows users to change the weight of sector according to their own view of its importance. The chart below shows the of its headline Better Life index (which is equally weighted) plotted against GDP son at purchasing-power parity (which adjusts GDP for differences in the cost of ross countries). Money may not buy you happiness. But it can buy a strong on with a fancy new index that aims to put a number on contentment.

being and wealth

ter Life index (10-best) and GDP per person, 2009*





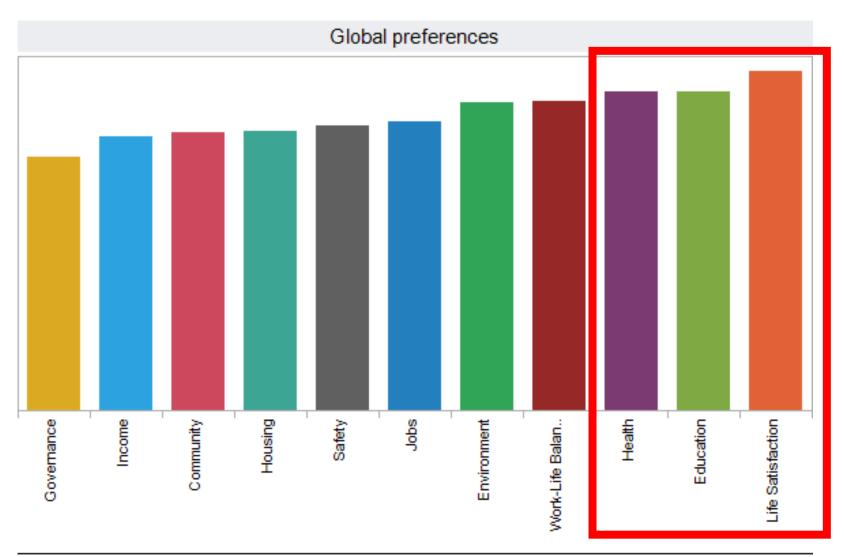








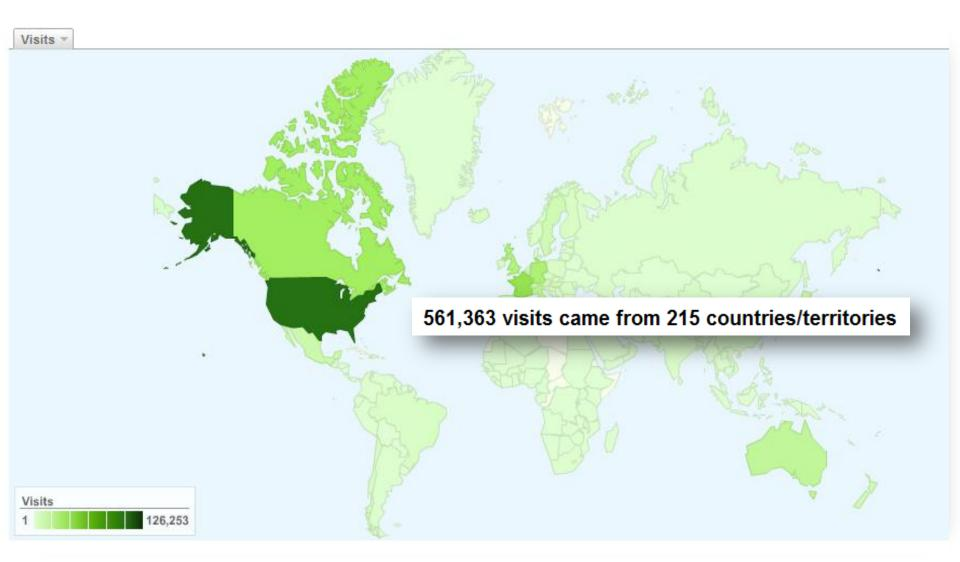
Beginning to measure







Participation



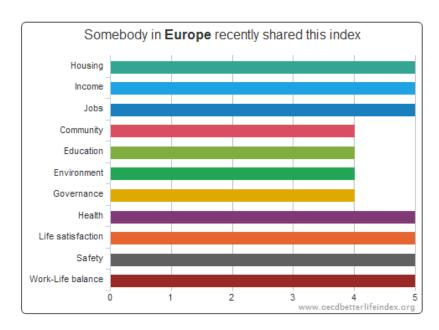


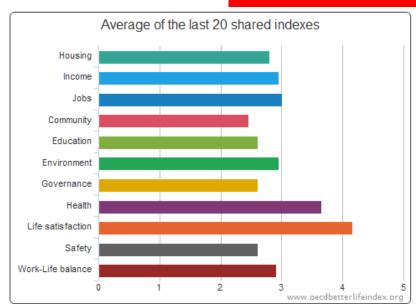
Participation





So far 21,718 indexes shared!





Want to know how people are voting for each topic? Click here to find out...



Continuing The Drumbeat



OECD

OECD Better Life Initiative is one month old today!! Help us celebrate by sharing what makes YOUR life better.

18,000 people have shared their indexes, have you?



OECD Better Life Initiative www.oecdbetterlifeindex.org

The interactive tool of the Better Life Initiative allows you to create an index based on the topics that are important to you – because there is more to life than the cold numbers of GDP and economic statistics.

13,788 Impressions · 0,20% feedback

Like ' Comment ' Share ' 24 June at 18:06

🖒 25 people like this.



Lim Sunjung This is good information.

25 June at 16:12 · Like



Protected Cow Dairies Simple is nice. Kana Krishna likes simple. >> Please visit our page and click LIKE to help protect cows. http://www.facebook.com/pages/Protected-Cow-Dairies/118327284907538 a

26 June at 01:00 · Like



Ronique Breaux-Jordan Master's level education and the technology learning curve that is accompanying this course of study...







flaming_amy Amy Ward

According to OECD's **better life index**, I should be living in Canada. Nice, oecdbetterlifeindex.org

5 hours ago





The Huffington Post | Harry Bradford | First Posted: 6MM1 10:10 AMET | Updated: 8/4/11 08:40 AMET

IllOW > ● Health, ● Turkey, Belgium, Employment Rate, Free Time, Income, Leisure Time, Life-Work Balance, Netherlands, Oecd, Personal Time, Slidepollajax, Sweden, Work Days, Working Mothers, Business News

nes of economic uncertainty, personal lives can often be forgotten to the pressures of the workplace, king the work-life balance out of whack.

night be true now more than ever, but not for all countries. Recently, the Paris-based Organisation for mic Co-operation and Development (OECD) released the Better Life Initiative, examining how various 3 of people's lives affect the general well-being of whole countries. And besides taking into account factors like housing and income, the OECD also looked at the work-life balance of each country.



Work Life Balance Index: 7.0
Work Life Balance Index: 7.0
Time devoted to leisure and personal care: 16.06 hours
Time devoted to leisure and personal care: 16.06 hours
Time devoted to leisure and personal care: 16.06 hours
Time devoted to leisure and personal care: 16.06 hours
Time devoted to leisure and personal care: 16.06 hours
Time devoted to leisure and personal care: 16.06 hours
Time devoted to leisure and personal care: 16.06 hours
Time devoted to leisure and personal care: 16.06 hours
Time devoted to leisure and personal care: 16.06 hours
Time devoted to leisure and personal care: 16.06 hours
Time devoted to leisure and personal care: 16.06 hours
Time devoted to leisure and personal care: 16.06 hours
Time devoted to leisure and personal care: 16.06 hours
Time devoted to leisure and personal care: 16.06 hours
Time devoted to leisure and personal care: 16.06 hours
Time devoted to leisure and personal care: 16.06 hours
Time devoted to leisure and personal care: 16.06 hours
Time devoted to leisure and personal care: 16.06 hours
Time devoted to leisure and personal care: 16.06 hours
Time devoted to leisure and personal care: 16.06 hours
Time devoted to leisure and personal care: 16.06 hours
Time devoted to leisure and personal care: 16.06 hours
Time devoted to leisure and personal care: 16.06 hours
Time devoted to leisure and personal care: 16.06 hours
Time devoted to leisure and personal care: 16.06 hours
Time devoted to leisure and personal care: 16.06 hours
Time devoted to leisure and personal care: 16.06 hours
Time devoted to leisure and personal care: 16.06 hours
Time devoted to leisure and personal care: 16.06 hours
Time devoted to leisure and personal care: 16.06 hours
Time devoted to leisure and personal care: 16.06 hours
Time devoted to leisure and personal care: 16.06 hours
Time devoted to leisure and personal care: 16.06 hours
Time devoted to leisure and personal care: 16.06 hours
Time devoted to leisure and personal care: 16.06 hours
Time devoted to leisure and personal care: 16.06 hours
Time dev

It's about listening.

